

# **Emergency Exit Sign** With Bug Eyes



Project: Type:

Part #:



(Կ)

CERTIFIE

- **Detail Specifications:**  Finish: White Finish IP Rating: IP20, Dry Location
- Wattage: 3.5W
- Lumens: 140 Operating Temperature: -40° - 104° F
- Lens: Red or Green
- Remoted Capable
- Compatible with: LED-EM-RC-1, LED-EM-RC-2
- Average life (L70) of 50,000 hours

#### Applications:

- Exit Doors
- Corridor Intersections
- Exit Stairways
- Exit Rramps

#### **Product Information:**

- · Built-in test switch and charge indicator
- · Injection-molded thermoplastic housing, PC cover
- Backup Time: >90 minutes
- Recharge time: 24 hours
  Single Face
- 6" height letters with ¾" stroke, viewable from 100ft away

### **Driver Options:**

- Dual Voltage 120/277V
- PF >0.9, 50/60Hz

#### Mounting & Installations:

- · Wall and ceiling mounted
- Universal J-box mounting pattern

#### Certifications:

- · UL Listed for USA and CA (UL94V-0 Flame Rating)
- Metts UL924, NDPA 101
- Approved for CA T24
- 3 Year Limited Warranty • FCC CFR 47, GCC Part 15, Subpart B:2017

REMOTE HEAD OPTIONS
LED-EM-RC-1
LED-EM-RC-2

Series

LED-EM-EXT-RG-WH-CMB-RC

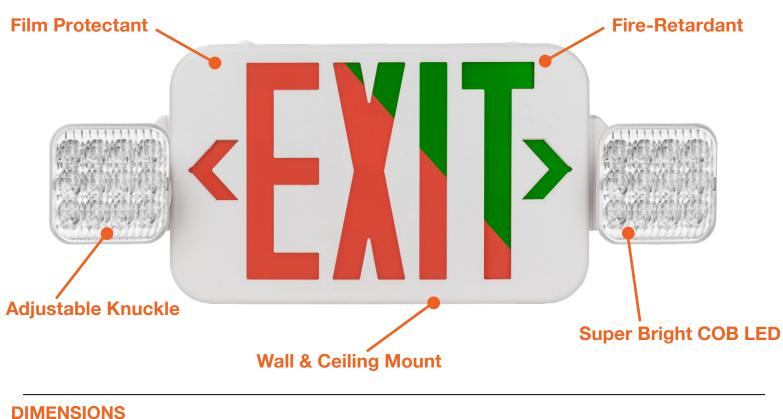
RedGreen Color Selectable

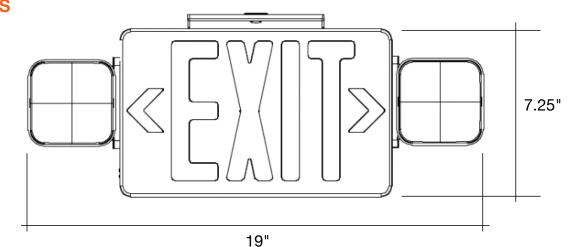
Specs and model numbers are subject to change with or without notice.

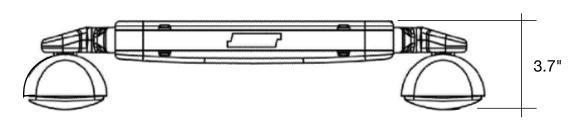


# Emergency Exit Sign With Bug Eyes

## **FEATURES**







Specs and model numbers are subject to change with or without notice.

### EnVision LED Lighting, Inc.

6023 Bandini Blvd. | Bell, CA 90040 | Tel.: 323-604-0066 | www.envisionledlighting.com