

Project:	Part #:
Type:	

Emergency Exit Sign (Single/Double Sided)

Product Information:

- · Injection-Molded Thermoplastic Housing
- 140 Lumens
- · UL-940V-0 Flame Rating
- Wall, Ceiling and End Mounting
- Input Voltage: 120/277VAC 60Hz
- Power Consumption: 3.5W Max
- Output: 4W Max
- · Ni-Cd Battery, 3.6V 1000mAh
- Backup Time: ≥ 90 Minutes
- Operating Temperature: 0°F ~ 104° F
- Remote Capable
- Compatible with but Not Limited to LED-EM-RC-1, LED-EM-RC-2
- 5 Year Limited Warranty



Product	Color	Finish	
L,E,D,-E,M,-E,X,T,-		- W,H, - C,M,B,-R,C	
1	2	3	

1 Product
LED-EM-EXT Emergency Exit Sign

2 Color

Red Red
Green Green

3 Finish
WH White

4 Description
CMB-RC Combo

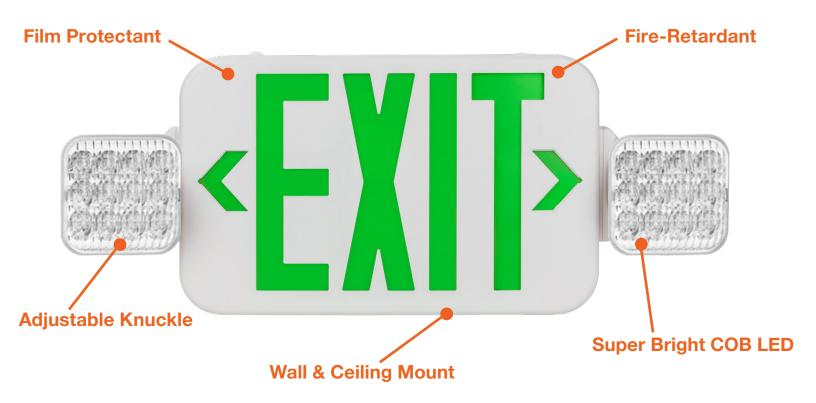
CMB-RC Combo-Remote Capable

Specs and model numbers are subject to change with or without notice.

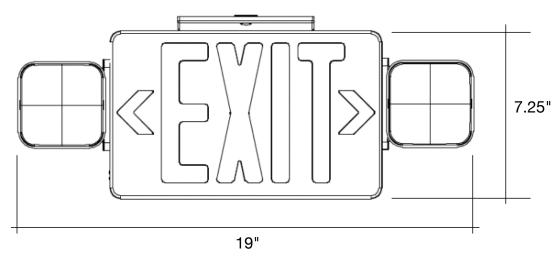


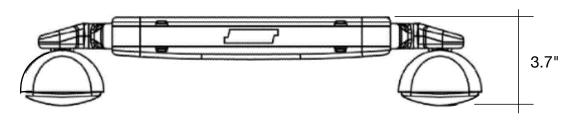


FEATURES



DIMENSIONS





Specs and model numbers are subject to change with or without notice.



