

FAX.

(800) 727-9262 (213) 747-4500

(800) 727-9957

(213) 747-3234



SPECIFICATION SHEET

Gasket:

E-Mail: sales@coronalighting.com

PRODUCT #: CL-514C-RC

Directional Lights

Copper

Fixture Specifications:

Housing & Shroud: Corrosion Resistant Copper.

Finish: RC-Raw Copper.

Finish will age gradually over time. Also available in AB, and GM.

Lens: Clear and heat resistant convex glass.

Socket: Top grade loose bi-pin socket, with spring

loaded design.

Lamp: 12V, MR-16, 35W max.

> Available in LED (3.5W & 5W) or without lamp. See the Lamp Guide below for more information.

Wiring: Fixture is prewired with a 5-ft 18-2 SPT2-W direct

> burial cord. Wire connector sold seperately. Universal connector (CX-839) and silicone filled wire nut (CX-854) are available from Corona Lighting.

Knuckle:

Adjustable cast brass knuckle with thumb screw

Silicone gasket for water tight sealing.

and 1/2" NPT threaded male hub on bottom.

Mounting Spike: Standard injection molded spike with 1/2" NPT

threaded female hub.

Electrical Notes: A remote 12V transformer is required. Options are

available from Corona Lighting.

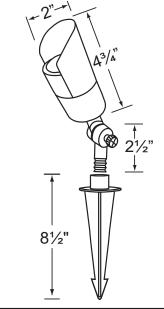
Voltage range for LED lamps are 9V-17V. Proper grease/lubricant is suggested on threaded parts during installation process.

Warranty: Limited lifetime warranty on fixture housing against

manufacturer's defects.







AVAILABLE LED LAMPS (Corona LED lamps have a five (5) year limited warranty against manufacturer's defects)

		BEAM		COLOR &	RATED	HALOGEN
LAMP NUMBER	WATTS	SPREAD	LUMEN	TEMP.	HOURS	EQUIVALENT
L-ED16-3W-SP	3.5	15° Spot	270	2700K	50,000	25 Watt
L-ED16-3W-FL	3.5	45° Flood	270	2700K	50,000	25 Watt
L-ED16-3W-WF	3.5	60° Wide Flood	270	2700K	50,000	25 Watt
L-ED16-5W-SP	5	15° Spot	350	2700K	50,000	40 Watt
L-ED16-5W-FL	5	45° Flood	350	2700K	50,000	40 Watt
L-ED16-5W-WF	5	60° Wide Flood	350	2700K	50,000	40 Watt
L-ED16-COB5W-SP	5	15° Spot	450	2700K	50,000	50 Watt
L-ED16-COB5W-FL	5	38° Flood	450	2700K	50,000	50 Watt
L-ED16-COB5W-WF	5	60° Wide Flood	450	2700K	50,000	50 Watt
L-ED16-COB5W-SP3K	5	15° Spot	470	3000K	50,000	50 Watt
L-ED16-COB5W-FL3K	5	38° Flood	470	3000K	50,000	50 Watt
L-ED16-COB5W-WF3K	5	60° Wide Flood	470	3000K	50,000	50 Watt
Single color MR-16 LED available in AMBER, BLUE, GREEN, PURPLE, RED and VIOLET						

JOB INFORMATION

TYPE: DATE:

JOB NAME & ADDRESS:

PRODUCT #:

TOTAL QUANTITY:

LAMP TYPE & WATTAGE:

TRANSFORMER:

CONTRACTOR:

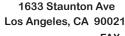
SPECIFIER:

• When ordering LED lamp with a fixture your part number should follow the format below:

• CL - product # - lamp - wattage - lamp angle CL - 514C-RC - L-ED16 - 5W -FL

Example: CL-514C-RC-L-ED16-5W-FL

Corona Lighting reserves the right to make any change and/or improvement to the design and construction of this fixure without further notification.



TEL.

FAX.

Copper

(800) 727-9262 (213) 747-4500

(800) 727-9957 (213) 747-3234

CORONA Lighting

WWW.CORONALIGHTING.COM

ARCHITECTURAL GRADE SERIES

ACCESSORIES SHEET

E-Mail: sales@coronalighting.com

PRODUCT #: CL-514C-RC

Mounting Pedestals

CX-601-BK 1" PVC Mounting Pedestal, ½" NPT, **Black**

CX-601-VG 1" PVC Mounting Pedestal, ½" NPT, Verde Green

CX-603-BK 3" PVC Mounting Pedestal, ½" NPT Female Brass Hub

on top, Black

CX-603-VG 3" PVC Mounting Pedestal, ½" NPT Female Brass Hub

on top, Verde Green



CX-604-BK 1" PVC Adjustable Mounting Pedestal, ½" NPT, Black

CX-621-BK 1" PVC Cap, ½" NPT, Black

CX-621-VG 1" PVC Cap, 1/2" NPT, Verde Green

CX-622-BK 2" PVC Cap, 1/2" NPT, Black

CX-622-VG 2" PVC Cap, ½" NPT, Verde Green

CX-624-BK 3" PVC Cap, ½" NPT Female Brass Hub, Black

CX-624-VG 3" PVC Cap, ½" NPT Female Brass Hub, Verde Green

•Directional Lights Ground Spikes

Mounting Risers

CX-682C-RC

CX-683C-RC

CX-684C-RC

CX-685C-RC

CX-642-BK 8.5" ABS Spike, ½" NPT, Black

CX-642-BZ 8.5" ABS Spike, ½" NPT, **Bronze**

CX-643-BZ 8.5" ABS Spike, ½" NPT, Bronze



6" Copper Riser, ½ NPT Male/Female, Raw Copper

12" Copper Riser, ½ NPT Male/Female, Raw Copper

18" Copper Riser, ½ NPT Male/Female, Raw Copper

24" Copper Riser, ½ NPT Male/Female, Raw Copper

CX-647-BK

CX-646-BK 8" ABS Spike, 1/2" NPT, Black

CX-646-BR 8" ABS Spike, ½" NPT, **Natural Brass**

CX-646-SS 8" ABS Spike, 1/2" NPT, Stainless Steel

CX-647-BK 10.5" Heavy Duty ABS Spike, ½" NPT, Black

Mounting Canopies

CX-705B-BR Brass Flat Canopy, ½ NPT, Natural Brass

CX-709B-BR Brass Raised Canopy, ½ NPT, Natural Brass

CX-719B-BR Brass Tree Mounting Bracket, 1/2" NPT, Natural Brass

CX-720-BR Brass Tree mount Canopy with 9" Rubber Strap

stretches to 14, Natural Brass

CX-721-BR Brass Tree mount Canopy with 15" Rubber Strap

stretches to 22", Natural Brass

CX-722-BR Brass Tree mount Canopy with 22" Rubber Strap

stretches to 33", Natural Brass

CX-723-BR Brass Tree mount Canopy with 31" Rubber Strap

stretches to 45", Natural Brass

CX-724-BR Brass Tree mount Canopy with 41" Rubber Strap

stretches to 61", Natural Brass

CX-682C-RC 6" CX-683C-RC 12" CX-684C-RC 18" CX-685C-RC 24"

43/4'

CX-719B-BR







(800) 727-9957 (800) 727-9262 (213) 747-3234 (213) 747-4500



ARCHITECTURAL GRADE SERIES

ACCESSORIES SHEET

E-Mail: sales@coronalighting.com Directional Lights Copper

PRODUCT #: CL-514C-RC **Mounting Posts For Path Light Applications**

CX-678C-RC 24" Copper Single Head Post, Raw Copper CX-679C-RC 24" Copper Double Head Post, Raw Copper CX-690C-RC 18" Copper Single Head Post, Raw Copper CX-693C-RC 18" Copper Double Head Post, Raw Copper

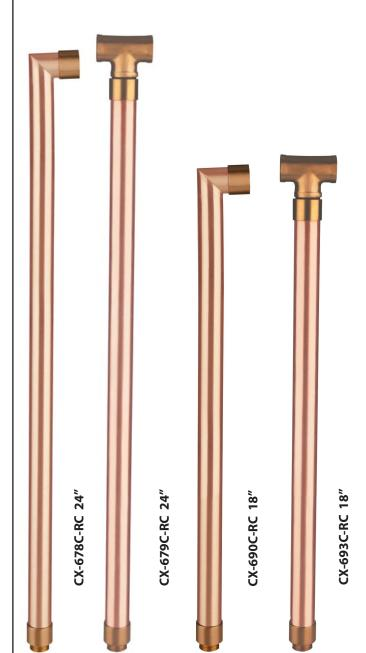
Cable Connectors

CX-854 Direct Burial Silicone Filled Wire Nut, Tan

CX-858 Speedy Cable Connector, Supply Cable up to 10-2, Black

CX-839 Universal cable connector, Supply cable up to 8-2,

one/Pack Black





Special Lenses & Honeycomb Louvers

CX-238	MR-16 Snap-on holder, Silver Plated
CX-239	MR-16 honeycomb louver, Black
CX-240-AM	MR-16 color lens, Amber
CX-240-BL	MR-16 color lens, Blue
CX-240-GR	MR-16 color lens, Green
CX-240-RD	MR-16 color lens, Red
CX-240-YL	MR-16 color lens, Yellow

CX-241 MR-16 lens, Linear Spread CX-242 MR-16 lens, Frosted **C**X-243

For MR-16 Lenses and Louvers, you will need the CX-238

MR-16 lens, Prismatic

